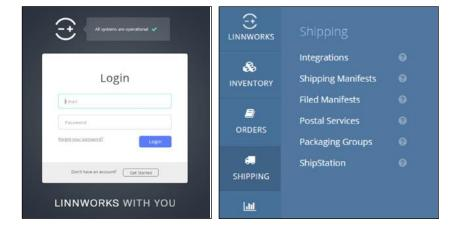
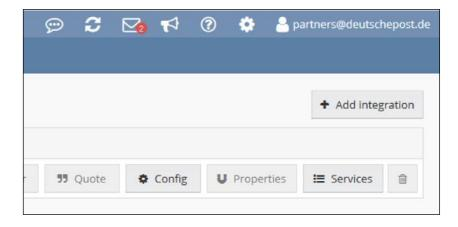
How to use Deutsche Post Packet products via Linnworks

Please note! You need a business account with Deutsche Post to use our services via Linnworks. Please contact your local sales office or send an e-mail to mail.uk@deutschepost.com

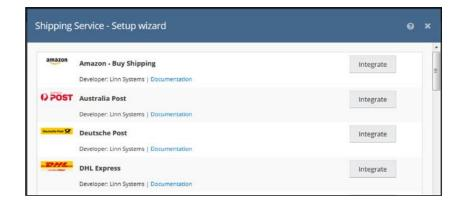
- Log into Linnworks with your details
- In the main menu go to Shipping > Integrations



3 Click + Add integration



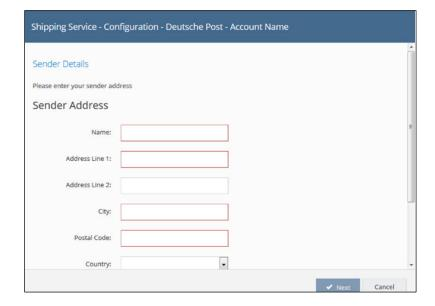
4 Select Deutsche Post and **enter an account name** of your choice
to identify this integration on your
Linnworks dashboard



Last updated: 10/2019

How to use Deutsche Post Packet products via Linnworks

Define your **sender address**



6 Enter your Deutsche Post account number (EKP) and inform Deutsche Post that you are using Linnworks now, so we can take care of the correct setup in our systems



7 The registration is complete and you may start creating labels once you received confirmation from Deutsche Post that your account has been linked to Linnworks

Shipping Service - Configuration - Deutsche Post - Account Name
Registration Complete
You may now add services to your Deutsche Post integraton.

Your contact

Please contact your local sales office or send an e-mail to mail.uk@deutschepost.com for support regarding this integration.

Last updated: 10/2019